

Achieving sustainable sanitation through Community Health Clubs

Presentation by Juliet Waterkeyn, CEO Africa AHEAD For "Sustainable Sanitation" Programme and Sustainable Sanitation Alliance (SuSanA) World Water Week Conference, Stockholm September, 2014.

One billion still practice Open defecation

MDG CHALLENGE IN 2000

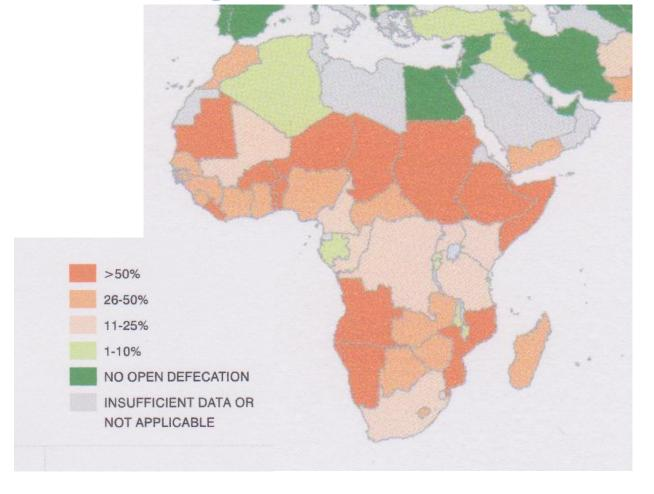
2000-2010: HALF WASH PROJECT FAILED IN SUB SAHARAN AFRICA

I BILLION EUROS WASTED

LEARNING FROM FAILURES

REPLICATING SUCCESSES

One billion open defecators remain

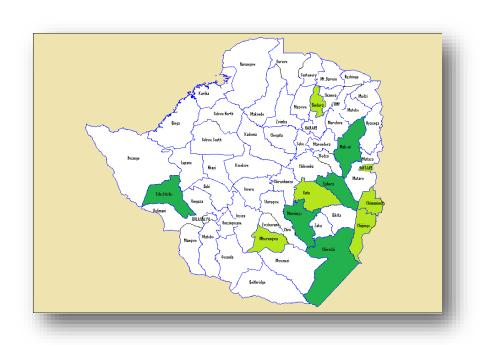






Zimbabwe AHEAD in 2013

171,445 direct beneficiaries in one year



COST \$2.43

TIMBARWE ALIEAR IN 0040	
ZIMBABWE AHEAD IN 2013	
Number of Districts	7
Community Based Facilitiators	430
School Based Facilitators	73
Number of Rural wards	54
Number of Villages	429
Number of Households	36,723
CHC Households	40,493
Community Health Clubs	883
School Health Clubs	73
CHC Membership	44,444
Total Direct Beneficiarles	171,445

44,444 community health club members in one year

How many staff? 30 project officers

COMMUNITY ENTRY: starting CHCs

2 meeting per ward to inform village leaders and select CBFs for each CHC.

In total 5,486 people attended these start up meetings

Chimanimani:

10 meetings with 1,083 people. 84CBFs

Chipinge:

10 meetings with 1,827 people. 150 CBFs

Mutare:

5 meetings with 1,024 people. 15 CBFs



Club venues seating without inputs



Training of community trainers

3 weeks of training of trainers workshops:

234 CBFs trained

9 EHTs + 5 student EHTs trained

6 DWSSC members attended





Registration of CHC Members

District	Wards	Community	С	HCs	Members	nbership		
		Facilitators						
		EACE			Total	Male	Female	
Mutare	to Zita; Zita reon, Zita	A: FORES CHARACTER THE RECLUSION OF THE		22	1,702	154	1548	
Chimanimani	District: Province: Zu, Facilitator: Zuz Zuva rei	Mard: Coall District: Province: Province: CHAMUNDENA		111	7,187	1,050	6137	
Chipinge	Zuva rekupedza Zvid Zuva rekupedza Pract	Facilitation.		235	14,795	1,039	13,756	
Totals				368	23,684	2,243	2,1441	
		245						

Weekly training sessions for six months



Toilets at the CHC venue –

resourcefulne ss use of locally available material- ZOD



Tippy tap hand washing facility demonstration at the CHC venue



Stakeholders viewing the map showing village and sanitation coverge



Song and dance develop common unity

Community
Trainers
celebrating
ZOD
competitions



Hygiene behavior change

after 4 months

7 Key Indicators over 80% in 4 months!

District		RECOMMENDED PRACTICES								
	Wards	CHCs	Members	Pot racks	Refuse pit	Tippy- taps	Individ cups	Individ plates	Bucket & lids	Model kitchens
Chipinge	10	235	12795	9308	10,699	16571	10100	10681	9308	9500
Chimani	5	111	6187	6,111	18,561	14,680	5,680	5,680	5,847	5,847
Totals	15	346	18,982	15,419	29,260	16,571	15,780	16,361	15,155	15,347
%				81%	154%	87%	83%	86%	80%	81%



Combats stunting due to

Kitchen Hygiene



environmental enteropathy

Hand washing is a way of life





Women started savings group



Building high quality lined VIP Latrines



55 builders drawn from CHCs in Chimanimani received training on low cost BVIP construction organised by EHTs in 5 sites.



738 latrines were built and lined with local rocks. Sand was sourced from 80 kms away!

without subsidy!

Going for ZOD (Zero Open Defecation)

Building a Culture of health and hygiene

Latrines are NOT
the objective
But only an indicator
of a CHANGE OF VALUES



Number of CHCs needs per country per year for high OD countries


Country	Rural Pop	Rural hholds	CHCs needed	per annum / 5	% Rural OD
Angola	7,823,620	1,564,724	15,647	3,129	51 %
Namibia	1,415,460	283,092	2,831	566	72 %
Mozambique	14,502,420	2,900,484	29,005	5,801	58%
Zimbabwe	7,794,020	1,558,804	15,588	3,118	42%
Zambia	8,376,960	1,675,392	16,754	3,351	27%
Malawi	11,920,800	2,384,160	23,842	4,768	10%
Botswana	782,730	156,546	1,565	313	38%
Liberia	3,834,240	766,848	7,668	1,534	67%
DRC	42,877,900	8,575,580	85,756	17,151	13%
Rwanda	8,605,440	1,721,088	17,211	3,442	1%
Uganda	29,079,750	5,815,950	58,160	11,632	11%
Sierra Leone	3,638,160	727,632	7,276	1,455	41%
Kenya	31,600,140	6,320,028	63,200	12,640	2%
Burundi	7,460,870	1,492,174	14,922	2,984	1%
Ethiopia	68,848,500	13,769,700	137,697	27,539	53%
TOTALS	209,561,010	41,912,202	497,122	99,424	







Training available for your country to help you scale up ZOD With the CHC approach for sustainable sanitation and hygiene



Contact: SOUTH AFRICA
ZIMBABWE
RWANDA

Juliet Waterkeyn: <u>juliet@africaahead.com</u>
Regis Matimati: <u>regis@africaahead.com</u>
Amans Ntakarutimana amans@africaahead.com

